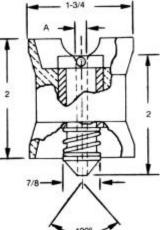
Drill Stands and Kits & Threaded Bushings

UNITED Drill Stands Spring Loaded & Threaded





NEW TRANSPARENT BLUE CODAR® MATERIAL HIGH IMPACT STRENGTH RESISTANT TO AIRCRAFT FUELS

Spring Loaded Bushing in a Plastic Drill Stand can be used to transfer countersunk pilot holes into mating blank parts.

Manufactured from tough unbreakable plastic.

See page B10 for Drill Stands and Handle Bushing Kits.

| UNITED | A | | |
|-----------|-------------|--|--|
| PART NO. | I. D. RANGE | | |
| DSP-40-32 | #40 - 5/16 | | |

To order, specify Part Number and I. D. Example: DSP-40-32-1/4

UDB-DSTAB-48-16-5 SET

0000



KITS with MATCHING **BUSHINGS** in a variety of sizes!

Alian Drills and Reamers 90° to surface.

Transparent high impact strength plastic allows view of work and prevents skin damage.

Hardened bushings are interchangeable.

UDB-DSTAB-32-12-S DRILL STANDS and BUSHINGS SET 2 ea: DSTA-32-12 Drill Stands (Standard) Contents: 1 ea: DSTB-32-12 Drill Stand (Short) 1 ea: TB-32-12 Threaded Bushings (1/2-13) in I.D. Sizes: #40, 30, 5/32, 21, 20, 3/16, 10, 7/32, 1/4, F

UDB-DSTAB-48-16-S DRILL STANDS and BUSHINGS SET 2 ea: DSTA-48-16 Drill Stands (Standard) Contents: 1 ea: DSTB-48-16 Drill Stand (Short) 1 ea: TB-48-16 Threaded Bushings (3/4-16) in I.D. Sizes: 9/32, 5/16, 11/32, 3/8, 13/32, 7/16, 15/32,

1/2, 17/32, 9/16

THREADED DRILL STANDS FOR REPLACEABLE BUSHINGS Specify BUSHINGS by adding I.D. size after Drill Stand Part No. THREADED THREADED DRILL STANDS REGULAR To specify bushings, BUSHINGS add I.D. size after STAND ONLY STYLE BUSHING ADD т в С D Drill Stand Part No. Α PART NO. THREAD I.D. RANGE ONLY I.D. Example: DSTA-24-12 #80 - #40 1-5/8 XXX Α 24 = 3/8-16 1 1/2 TB-24-12 DSTA-24-12-1/4 DSTA-32-12 32 = 1/2-13 #28 - 11/32 1-5/8 1-5/8 1/2 TB-32-12 XXX Α STYLE A DSTA-48-16 Α 48 = 3/4-16 9/32 - 1/2 1-3/4 2 3/4 TB-48-12 XXX DSTA DSTB-24-12 В 24 = 3/8-16 #80 - #40 1-1/4 1/2 TB-24-12 XXX 1 D C FOR DSTB-32-12 В 32 = 1/2-13 #28 - 11/32 1-5/8 1-1/8 1/2 TB-32-12 XXX REGULAR DRILLING 3/4 DSTB-48-16 В 48 = 3/4-16 9/32 - 1/2 1-3/4 1 - 1/2TB-48-12 XXX FOR STANDS—WITH BUSHINGS--SIMPLY ADD I.D. STYLE A DSTA-24-12-#30 (For Style A Regular Stand) FOR REGULAR DRILLING DSTB-24-12-#30 (For Style B Short Stand) See Column A for I.D. sizes available. SHORT STAND Ŧ FOR BUSHINGS ONLY, 'TB' = THREADED BUSHINGS. Available lengths under hex head are 1/2, 3/4 and 1". STYLE **B** Order example: DSTB TB-O.D.-LENGTH-I.D. RESTRICTED TB-3/8-16 3/4 1/4 ACCESS Or ANSI DRILLING TB-24-12-1/4 TB-24-12-I.D. TB-48-16-I D TB-32-12-I D STYLE B 3/8 - 16 1/2 - 13 3/4 - 16 3/4 Lengths provided FOR RESTRICTED ACCESS I.D. #80 - #40 I.D. #28 - 11/32 I.D. 9/32 - 1/2 unless specified. Stay on Top With UNITED!

Drill Stands Keep It Straight

UNITED's Portable Drill Stands keep your drills, reamers and taps 90° to your flat or curved working surface. Use the Drill Stand with UNITED's standard Slip Renewable or Slip Fixed Bushings. Manufactured from tough blue Codar® plastic with a precision hardened steel liner with locking lug for S or SF Bushings.

DS-32-8

DS-48-8

DS-56-8

DS-64-8

3/16"

5/16"

1/2"

5/8"

5/16

1/2

5/8

3/4

1-5/8

1-3/4

1-3/4

1-3/4

1-5/8

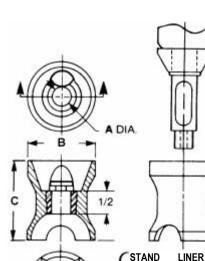
2"

2"

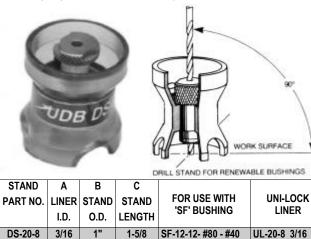
2"

DRILL STANDS WILL ACCOMMODATE BUSHINGS 1/2". 3/4" AND 1" LONG.

Drill Stands and Uni-Lock Bushings



STAND DS-20-8 DS-32-8 DS-48-8 DS-56-8



SF-20-12- #80 - #10

SF-40-12- S - 7/16

SF-32-12- #28 - 11/32 UL-48-8 1/2

SF-48-12- 9/32 - 9/16 UL-64-8 3/4


UL-32-8 5/16

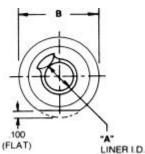
UL-56-8 5/8



STANDARD DRILL

SEE PAGE B10 DRILL STAND KITS.





GREAT FOR SITUATIONS WHERE YOU COME UP SHORT! IDEAL FOR RESTRICTED AREAS. USE WITH SF BUSHINGS - SEE ABOVE.

Tough Durable blue PTMT with Allov Steel Uni-Lock Liner. Will accommodate bushings up to 1" long.

| | En le l'est |
|--------------|-----------------|
| TR | |
| ide | \rightarrow |
| DISTANCE FRO | M BOTTOM OF LIN |

JER TO WORK SURFACE IS 1/4"

11-3-00

12200 WOODRUFF AVE. DOWNEY, CA 90241-5608 TELEPHONE (562) 803-1521 / (800) 421-3466 IN CA / (800) 486-3466 FAX (562) 803-6898 / (800) 486-3465 C29 EMAIL united@ucc-udb.com WEBSITE www.ucc-udb.com



SHORT DRILL **STANDS**



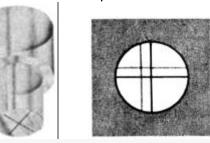
USE 'SF DRILL SIZE STAND LEN BUSHING RANGES ı #40 u #10

STAND В Α LINER I.D. STAND O.D. PART NO. DSS

| DSS-24-8 | 3/16 | 1 | 1-3/8 | SF-12-12 | #80 thru #40 |
|----------|------|-------|-------|----------|----------------|
| DSS-32-8 | 5/16 | 1-5/8 | 1-3/8 | SF-20-12 | #80 thru #10 |
| DSS-48-8 | 1/2 | 1-3/4 | 1-3/8 | SF-32-12 | 28 thru 11/32 |
| DSS-56-8 | 5/8 | 1-3/4 | 1-3/8 | SF-40-12 | S thru 7/16 |
| DSS-64-8 | 3/4 | 1-3/4 | 1-7/8 | SF-48-12 | 9/32 thru 9/16 |

С

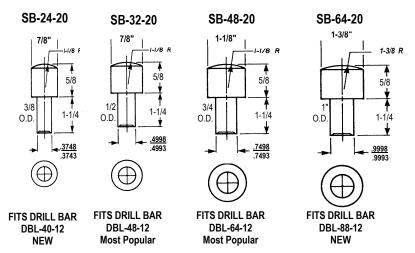
Spotters and Adjustable Drill Bars



THE SPOTTER KNOWS! When laying out drill fixtures, templates or dies, proceed in the normal fashion and scribe your location lines. To locate the holes accurately, use *UNITED's* "bombsite" locator the Spotter. This provides you with an accurate and magnified reference point.


Locate and Spot It

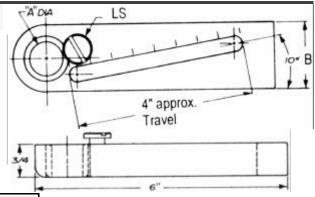
UNITED'S SPOTTER Bombsite Locator



Manufactured from tough, clear unbreakable plastic. Crosshairs are centrally located with ±.001. See page C34.

ADJUSTABLE DRILL BARS





Provided with Lock Screw and Liner

| UNITED PART NO. | I.D. LINER A +.0003 | BAR WIDTH B | LOCKSCREW LS | USE WITH BUSHING # | I.D. Range | USE WITH SPOTTER # |
|--------------------|------------------------|----------------|-----------------|-----------------------|----------------|-----------------------|
| DBL-40-12 | 3/8" .3751 | 1-1/4 | TW-2 | SF-24-12 | #10 to #1 | SB-24-20 |
| DBL-48-12 | 1/2" .5002 | 1-1/2 | LS-1 | SF-32-12 | #28 to 11/32 | SB-32-20 |
| DBL-64-12 | 3/4" .7503 | 1-1/2 | LS-1 | SF-48-12 | 9/32 to 9/16 | SB-48-20 |
| DBL-88-12 | 1" 1.0004 | 1-3/4 | LS-2 | SF-64-12 | 15/32 to 25/32 | SB-64-20 |

UNITED's Adjustable Drill Bars provide accurate placement and alignment of drilled holes. We recommend use of our Spotter, enabling you to locate the Drill Bar centrally within ±.001. Once centered, remove the Spotter and insert Drill Bushing. This provides an accurate and perpendicular hole.

IT'S AS SIMPLE AS 1 - 2 - 3!



1 Scribe your hole location. Loosely secure Drill Bar with a bolt in nearby drilled hole or drill and tap a 3/8 hole and secure with a 3/8 bolt.



2 Insert the Spotter. Locate the Drill Bar over scribed marks. Carefully align the cross hairs of the Spotter and scribed marks. Tighten the bolt.



3 Remove the Spotter. Insert Slip Fixed Bushing with required inside diameter. Drill or Ream.

Stay on Top With UNITED!

Handy Adjustable Drill Bar Sets

UDB-DBS-1 TWO DRILL BARS and TWO SPOTTERS

UDB-DBS-1 ADJUSTABLE DRILL BAR SET includes Two Drill Bars and Two corresponding Spotters. The **Adjustable Drill Bars** have hardened steel liners to accomodate **1/2" and 3/4" Spotters**. In addition, appropriate Lock Screws are provided to secure *UNITED*'s Slip Fit Renewable Bushings.

The SET includes the Spotter SB-32-20, the Spotter SB-48-20, the Adjustable Drill Bar DBL-48-12 and the Adjustable Drill Bar DBL-64-12 packaged with in an attractive compact Molded Custom Case.

UNITED OFFERS A LARGE VARIETY OF DRILL BARS AND BUSHING SETS. REFER TO PAGES A16 THRU A19 FOR OTHER STYLES.

UDB-DBS-2 ADJUSTABLE DRILL BAR and 12 BUSHINGS

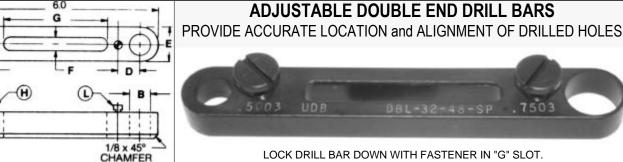
UDB-DBS-2 ADJUSTABLE DRILL BAR SET includes a Drill Bar to accept the 1/2" Spotter and Bushings. With the Drill Bar is a Set of Twelve Fixed Slip Renewable Bushings in O.D. sizes: 5/32, #20, 3/16, #10, 7/32, 15/64, 1/4, F, 17/64, 9/32, 5/16 and 11/32.

The SET includes the Spotter SB-32-20 and the Twelve SF-32-12 Bushings packaged with the Adjustable Drill Bar DBL-48-12 in a compact Molded Custom Case.

UDB-DBS-3 ADJUSTABLE DRILL BAR and 10 BUSHINGS


UDB-DBS-3 ADJUSTABLE DRILL BAR SET includes a Drill Bar to accept the 3/4" Spotter and Bushings. With the Drill Bar is a Set of Ten Fixed Slip Renewable Bushings in O.D. sizes: 9/32, 5/16, 11/32, 3/8, 13/32, 7/16, 15/32, 1/2, 17/32 and 9/16.

The SET includes the Spotter SB-48-20 and the Ten SF-48-12 Bushings packaged with the Adjustable Drill Bar DBL-64-12 in a compact Molded Custom Case.



UNITED PART G A +.0005 B +.0005 Lockscrews included Use with Bushings NO - 0000 - 0000 С D Е F Travel н Т DBL-16-20 .2501 .3126 .359 .500 3/4 3/8 3-1/8 TW-2 LS-1 SF-16-8/SF20-8 DBL-20-32 .3126 .5002 .500 .625 3/4 3/8 3-1/8 LS-1 LS-1 SF20-8/SF32-8 .5002 TW-2 DBL-28-32 .4377 3-1/8 LS-1 SF28-8/SF32-8 .453 .625 3/4 3/8 DBL-32-40 .5002 .6252 .625 .578 1 3/8 2-7/8 LS-1 TW-2 SF32-8/SF40-8 LS-1 DBL-32-48 .5002 .7502 .625 .750 1-1/8 3/8 2-5/8 LS-1 SF32-8/SF48-8 TW-2 SF40-8/SF48-8 DBL-40-48 .6252 .7502 .578 .750 1-1/8 3/8 2-5/8 LS-1

12200 WOODRUFF AVE. DOWNEY, CA 90241-5608 TELEPHONE (562) 803-1521 / (800) 421-3466 IN CA / (800) 486-3466 FAX (562) 803-6898 / (800) 486-3465 C31 2-11-03 EMAIL united@ucc-udb.com WEBSITE www.ucc-udb.com



Double End Adjustable Drill Bar Sets



UDB-DBS-2